Power Supply Units

One Shot Octal Socket Power Supply Model WSCC-102

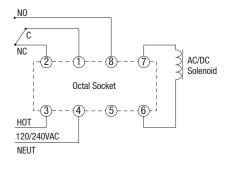
Warner Electric's One Shot Power Supply is a plug-in clutch/brake control designed for operation of AC or DC wrap spring clutches and brakes with a D-frame coil. The One Shot provides a single voltage pulse of 160 or 325 VDC for approximately 20MS, whether the customer supplied switch is momentarily closed or held closed.

The One Shot Power Supply is UL Listed when used with Warner Electric's octal socket, part no. 6001-101-001, or DIN rail mount octal socket, part no. 6001-101-002 (each purchased separately) and only UL-Recognized when used with other sockets. This unit may be mounted in any convenient position using the two mounting holes provided on the socket.

Actuating the single pole, double throw (SPDT) switch energizes the solenoid coil. Releasing or resetting the switch charges an internal capacitor. A minimum of 20 milliseconds cycle time is required between operations.

Note: Designed for use with actuator limit stop option.

Connection Diagram





One Shot Octal Socket Control P/N 901-00-019

Specifications

Input: 120/240 VAC, 50/60 Hz

Output: 160/290 VDC Peak, 3 amps max at 160 VDC output,

5 amps max. at 290 VDC ouput

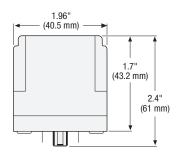
+ 32° F to + 122° F **Ambient Temperature:**

0° C to + 50° C

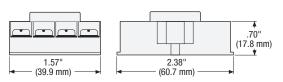
For use with D-Frame coils only.

Solenoid	VAC Input	Maximum Cycle Rate
12 VDC	120 240	200 CPM 35 CPM
24 VDC	120 240	300 CPM 40 CPM
90 VDC	120 240	400 CPM 60 CPM
115 VAC	120 240	350 CPM 45 CPM

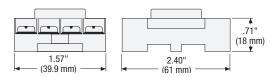
Dimensions in. (mm)



One Shot Control PN 901-00-019



Octal Socket P/N 6001-101-001



DIN Rail Mount 05 P/N 6001-101-002

10/13

Power Supply Units

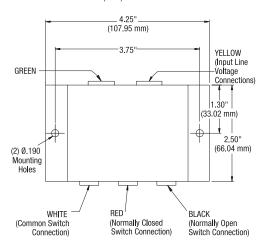
One Shot Power Supply Model WSCC-101

The One Shot Power Supply is available for use with standard AC as well as DC D-Frame coils. The one shot provides a single overexcite voltage pulse whether the switch is momentarily closed, or held closed. The unit operates on either 120 or 230 AC, 50/60 Hz power and may be mounted in any convenient position by use of two mounting holes for #8-32 screws.

Note: Designed for use with actuator limit stop option and D-Frame coil.

CLUTCH 120/240 VAC 50/60 HZ. WARNER ELECTRIC WARNER SUPPLY ONE SHOT POWER ON

Dimensions in. (mm)





Specifications

Input: 120/240 VAC, 50/60Hz

Output: 160/290 VDC Peak, 3 amps max at 160 VDC output,

5 amps max at 290 VDC output

Ambient Temperature: +32°F to +122°F

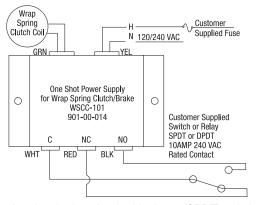
0°C to +50°C

Terminals: Amp Inc., Fast-on 250 Series Tabs (.250 X .032),

For 14-16AWG AMP #640905-1 For 18-22AWG AMP #640903-1

Solenoid	VAC Input	Maximum Cycle Rate
12 VDC	120 240	200 CPM 35 CPM
24 VDC	120 240	300 CPM 40 CPM
90 VDC	120 240	400 CPM 60 CPM
115 VAC	120 240	350 CPM 45 CPM

Connection Diagram



Actuating the single pole, double throw (SPDT) switch energizes the solenoid coil. Releasing or resetting the switch charges an internal capacitor. A minimum of 20 milliseconds cycle time is required between operations.