
Diode



- P-1427 819-0393





An Altra Industrial Motion Company

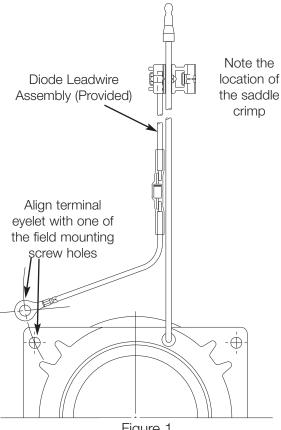
Introduction

If the field coil you are replacing includes a diode, you must follow these instructions carefully. When in doubt, install the diode assembly anyway.

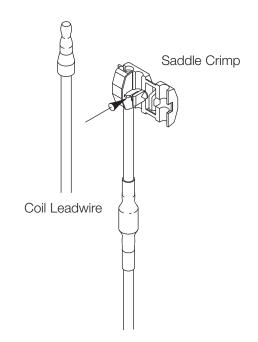
First, attach the diode leadwire (provided) to the positive lead of the coil. In most cases, there is only one lead to chose from.

A WARNING Failure to follow these instructions may result in product damage, equipment damage, and serious or fatal injury to personnel.

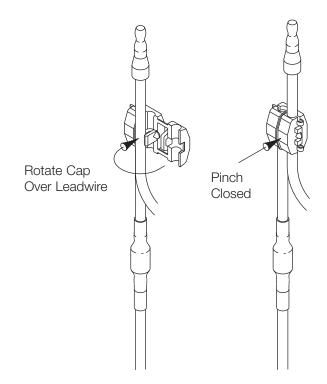
Locate a position on the positive lead that allows a comfortable connection of the diode leadwire eyelet (figure 1) to one of the four field mounting screws. Note location of the saddle crimp.







Place the coil leadwire in the groove provided in the "saddle crimp." Do not strip the insulation from the wire.

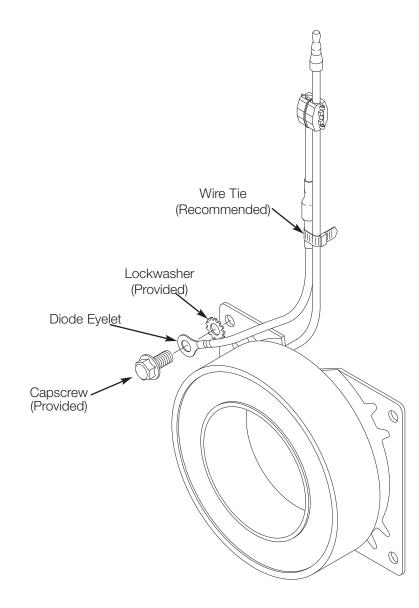


Rotate cap until located over the leadwire and pinch closed using a pair of pliers.

Note: Do not pound on saddle crimp to pinch closed.

Next, install the field on the compressor. (Refer to Clutch installation instructions). Connect the diode eyelet to ground using one of the field mounting screws provided.

AWARNING It is important to install the lockwasher (provided) between the eyelet and the field mounting flange as shown.



Warranty

Warner Electric LLC warrants that it will repair or replace (whichever it deems advisable) any product manufactured and sold by it which proves to be defective in material or workmanship within a period of one (1) year from the date of original purchase for consumer, commercial or industrial use.

This warranty extends only to the original purchaser and is not transferable or assignable without Warner Electric LLC's prior consent.

Warranty service can be obtained in the U.S.A. by returning any defective product, transportation charges prepaid, to the appropriate Warner Electric LLC factory. Additional warranty information may be obtained by writing the Customer Satisfaction Department, Warner Electric LLC, 449 Gardner Street, South Beloit, Illinois 61080, or by calling 815-389-3771.

A purchase receipt or other proof of original purchase will be required before warranty service is rendered. If found defective under the terms of this warranty, repair or replacement will be made, without charge, together with a refund for transportation costs. If found not to be defective, you will be notified and, with your consent, the item will be repaired or replaced and returned to you at your expense.

This warranty covers normal use and does not cover damage or defect which results from alteration, accident, neglect, or improper installation, operation, or maintenance.

Some states do not allow limitation on how long an implied warranty lasts, so the above limitation may not apply to you.

Warner Electric LLC's obligation under this warranty is limited to the repair or replacement of the defective product and in no event shall Warner Electric LLC be liable for consequential, indirect, or incidental damages of any kind incurred by reason of the manufacture, sale or use of any defective product. Warner Electric LLC neither assumes nor authorizes any other person to give any other warranty or to assume any other obligation or liability on its behalf.

WITH RESPECT TO CONSUMER USE OF THE PRODUCT, ANY IMPLIED WARRANTIES WHICH THE CONSUMER MAY HAVE ARE LIMITED IN DURATION TO ONE YEAR FROM THE DATE OF ORIGINAL CONSUMER PURCHASE. WITH RESPECT TO COMMERCIAL AND INDUSTRIAL USES OF THE PRODUCT, THE FOREGOING WARRANTY IS IN LIEU OF AND EXCLUDES ALL OTHER WARRANTIES, WHETHER EXPRESSED OR IMPLIED BY OPERATION OF LAW OR OTHERWISE, INCLUDING, BUT NOT LIMITED TO, ANY IMPLIED WARRANTIES OF MERCHANTABILITY OR FITNESS.

Some states do not allow the exclusion or limitation of incidental or consequential damages, so the above limitation or exclusion may not apply to you. This warranty gives you specific legal rights and you may also have other rights which vary from state to state.

Changes in Dimensions and Specifications

All dimensions and specifications shown in Warner Electric catalogs are subject to change without notice. Weights do not include weight of boxing for shipment. Certified prints will be furnished without charge on request to Warner Electric.



Warner Electric LLC 31 Industrial Park Road • New Hartford, CT 06057 815-389-3771 • Fax: 815-389-2582 www.warnerelectric.com An Altra Industrial Motion Company